



ø

www.teachercreated.com

## **Patterned Out**



#### Week 1: Monday

**Directions:** Fill in the missing numbers in the blank squares. Next, read the directions below, and color in the correct squares. When you are done, you will find a mystery word colored in your chart. Write the word at the bottom of the page.

0	1						7		
10			13						
20		22		24				28	
30				34			37		
40	41								49
50			53		55				
60	61							68	
70		72				76			
80					85				89
90						96			99

- Color the squares with a seven in the ones place.
- Color the squares with a one in the ones place.
- Color the squares with a three in the ones place.
- Color the squares that have more than 6 but less than 10.
- Color the squares that have more than 40 but less than 44.
- Color the squares that have more than 46 but less than 50.
- Color the squares that have more than 96 but less than 100.
- What is the hidden word? \_\_\_\_



Reading

**Prefixes** are letters added to the beginning of words to change their meanings. For example, "mis-" is the prefix of the word *misunderstood*.

**Directions:** Look at the meanings of the prefixes below. Then, write the meaning of each word on the line. The first two have been done for you.

 $( \circ \text{ dis-} = \text{don't} \circ \text{ pre-} = \text{before} \circ \text{ un-} = \text{not} )$ 

1.	disobeydon't obey
2.	prejudge judge before
3.	unhappy
4.	disable
5.	unlike
6.	disagree
7.	unbelievable
8.	pretest
9.	preschool
10	dislike

# Writing Numbers



Week 1: Tuesday			Ν	۸at
Directions: Write the numbers.				
<b>Example:</b> one hundred sixty-ni	ne169			
1. seven hundred seventy-eight	t			
2. four hundred six				
3. two hundred thirty-three				
4. four hundred ninety-one				
5. two hundred forty-seven				
<b>Directions:</b> Write the following in	expanded form.			
<b>Example</b> : 868 <u>800</u> + <u>6</u>	60_+8			
$\sim$	6.765	+	+	
	7.557	+	+	
	8. 186	+	+	<u> </u>
- CIAB	9. 914	+	+	
	10. 215	+	+	
<b>Directions:</b> Write the following us	ing only words.			
<b>Example:</b> 418 four hundred	eighteen			
11. 129				
12. 365				
13. 790				
14. 661				
15. 296				



Capitalization

Writing

## **Capitalization Rule**

Capitalize proper nouns, such as days, months, names, and titles of books and movies.

**Directions:** Circle the days, months, and titles you find in the sentences below. Then, rewrite each sentence using correct capitalization.

1. I had my birthday on a tuesday in december.

2. We will take a trip on a monday in june.

3. I saw a football game on a friday in october.

4. Our class went to see the music man.

5. We read arrow to the sun to study Native Americans.

6. My favorite book is harry potter and the sorcerer's stone.

## **Count the Dice**



### Week 1: Wednesday

**Directions:** Count the dots on the dice. Record the number and the written form. The first one has been done for you.

Dice	Number	Written Form
	341	three hundred forty-one
2.		
$\begin{array}{c c} 3. \\ \bullet \\ \end{array} \end{array} \left[ \begin{array}{c} \bullet \\ \bullet $		
$5. \qquad \bullet \qquad $		
$\begin{array}{c ccccccccccccccccccccccccccccccccccc$		
8.		

What was the smallest number made? \_\_\_\_\_

What was the largest number made? \_\_\_\_\_



Reading

**Directions:** Read the story. Then, write the events below in proper order.

On the night before her family vacation, Tracy began packing. She needed clothes that would keep her warm in the mountains. Tracy packed a coat and many warm sweaters. Then she packed some long pants, socks, and boots. Finally, Tracy packed some cozy pajamas. Just as she was ready to close her suitcase, she remembered her journal. She wanted to write about every detail of her vacation. As Tracy lay on her bed thinking of her exciting trip, she drifted off to sleep.


\$	Tracy packed her socks.	Tracy packed her journal.	
¢	Tracy fell asleep.	Tracy packed her coat.	
٥	Tracy packed her pajamas.		

## **Collecting Values**

Math



**Directions:** Look at the cans below. If the underlined digit is in the tens place, write the number in the tens-place barrel. If the underlined digit is in the hundreds place, write the number in the hundreds-place barrel. Place the ones in the ones-place barrel.





Alliteration

Writing

**Alliteration** is the use of several words close together that begin with the same consonant.

**Directions:** Create alliterative sentences. Replace the underlined words with words from the Word Bank. Copy each new sentence on the line below it.

Word Bank								
wind	berries	bear	snake	cried				
silly	poured	two	breakfast	whipped				
pavement	cushion	tiny	curled up	slithered				

### "c" words

1. The cat sat on the pillow and meowed.

### "s" words

2. One Saturday, a funny reptile moved in the dirt.

#### "t" words

3. A couple little turtles walked to the city.

#### "w" words

4. The cold breeze blew past the lake.

### "p" words

5. The rain <u>sprinkled</u> down on the <u>street</u>.

### "b" words

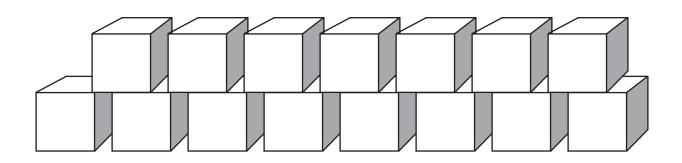
6. The <u>animal</u> ate <u>food</u> for <u>a meal</u>.

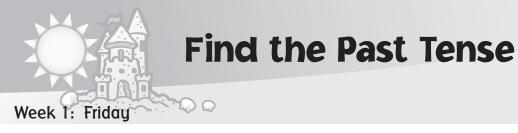
## Solve This One



Week 1: Friday

**Directions:** Alice wants to stack boxes into the shape of a pyramid. If she starts with eight blocks on the bottom and stacks one less block on each layer, how many blocks will she use to complete the pyramid? Draw the blocks on top of each row to complete the pattern. Write the total number in the top block.





**Directions:** The words below are in the present tense. Write them in the past tense on the lines, and then find them in the puzzle.

U	Μ	D	U	R	D	Ε	Т	F	S	С	Т	Т
N	В	W	Е	Ν	I	Н	Ε	U	D	0	0	Т
D	0	R	U	D	R	Ζ	R	F	W	0	F	U
E	U	0	Е	Ε	Ι	Ρ	W	Ε	Т	Κ	Μ	V
R	F	Κ	W	С	R	С	Ν	D	S	Ε	Т	Q
S	G	W	Ρ	Ι	0	Κ	Е	J	Х	D	U	Ρ
Т	Н	Ν	S	Т	В	G	D	D	D	R	А	Ν
0	В	Ε	А	D	Ε	D	Ν	Ε	Т	Ε	R	Ρ
0	D	U	К	S	U	С	Ι	Ι	К	R	Ν	А
D	G	S	L	L	Т	L	А	D	Ζ	S	G	V
Н	С	L	А	Ρ	Ρ	Ε	D	U	R	Ε	А	Ν
E	V	U	Υ	Ε	D	Ρ	D	Н	G	0	D	А
Μ	J	J	R	Т	0	G	R	0	F	Н	V	G
А	L	Ε	F	Т	R	0	Ε	Μ	А	С	T	Ε

ASK	DRIVE	RECOGNIZE
CATCH	FIND	REPLY
CLAP	FORGET	SING
COME	KNOW	SURPRISE
СООК	LEAVE	THROW
DECIDE	PRETEND	UNDERSTAND

## Answer Key

7. not believable

8. before the test

9. before school

10. don't like

#### Page 11

Hidden word: HE

#### Page 12

- 3. not happy
- 4. is not able
- 5. not like
- 6. don't agree

### Page 13

- 1. 778
- 2. 406
- 3. 233
- 4. 491
- 5. 247
- 6. 700 + 60 + 5
- 7. 500 + 50 + 7
- 8. 100 + 80 + 6
- 9. 900 + 10 + 4
- 10. 200 + 10 + 5
- 11. one hundred twenty-nine
- 12. three hundred sixty-five
- 13. seven hundred ninety
- 14. six hundred sixty-one
- 15. two hundred ninety-six

### Page 14

- 1. I had my birthday on a Tuesday in December.
- 2. We will take a trip on a **M**onday in **J**une.
- 3. I saw a football game on a Friday in October.
- 4. Our class went to see The Music Man.
- 5. We read <u>Arrow to the Sun</u> to study Native Americans.
- 6. My favorite book is <u>Harry Potter and the</u> <u>Sorcerer's Stone.</u>

## Page 15

- 2. 254 two hundred fifty-four
- 3. 165 one hundred sixty-five
- 4. 523 five hundred twenty-three
- 5. 436 four hundred thirty-six
- 6. 312 three hundred twelve
- 7. 654 six hundred fifty-four
- 8. 125 one hundred twenty-five

Smallest number: 125 Largest number: 654

### Page 16

- 1. Tracy packed her coat.
- 2. Tracy packed her socks.
- 3. Tracy packed her pajamas.
- 4. Tracy packed her journal.
- 5. Tracy fell asleep.

### Page 17

Ones-place barrel: 1, 3, 4, 7, 8 Tens-place barrel: 10, 37, 41, 83, 99 Hundreds-place barrel: 142, 291, 296, 429, 629


### Page 18

- 1. The cat <u>curled up</u> on the <u>cushion</u> and <u>cried</u>.
- 2. One Saturday, a <u>silly snake slithered</u> in the dirt.
- 3. <u>Two tiny</u> turtles walked to the city.
- 4. The cold wind whipped past the lake.
- 5. The rain <u>poured</u> down on the <u>pavement</u>.
- 6. The bear ate berries for breakfast.

### Page 19

36 blocks

### Page 20



### Page 21

